MTT-S Student Membership

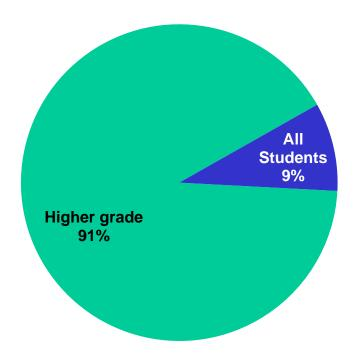
STATISTCIS
June 2008





Students in the Society

Membership May 2008



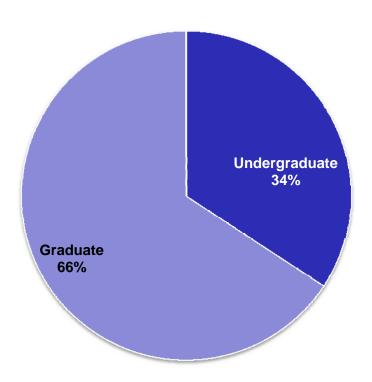
 Society in May 08 has 10756 members, 970 of them are students





Graduate vs. Undergraduate

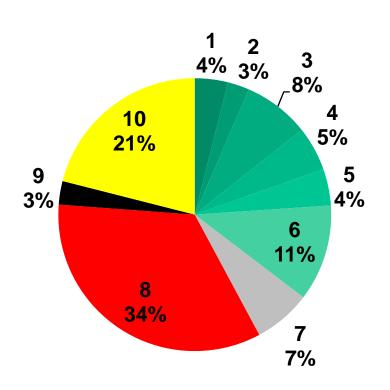
Student members May 2008







Regional dsitribution

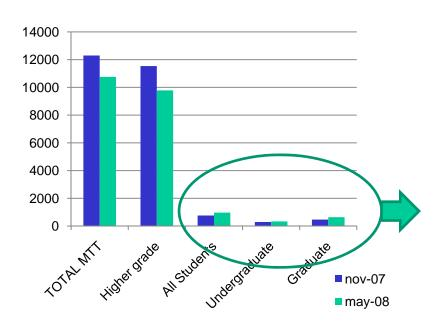


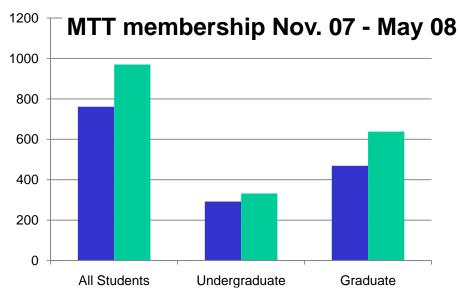
- R1- 6 US regions 35.3% of MTT Students
- R7 Canda
- R8 Europe, Africa and Middle East
- R9 Latin America
- R10 Asia Pacific





Change in time Nov. 07 – May 08









Penetration of students by region

• Penetration ratio (in %) =
$$\frac{1}{2}$$

Penetration of students in % in MAY-08

